



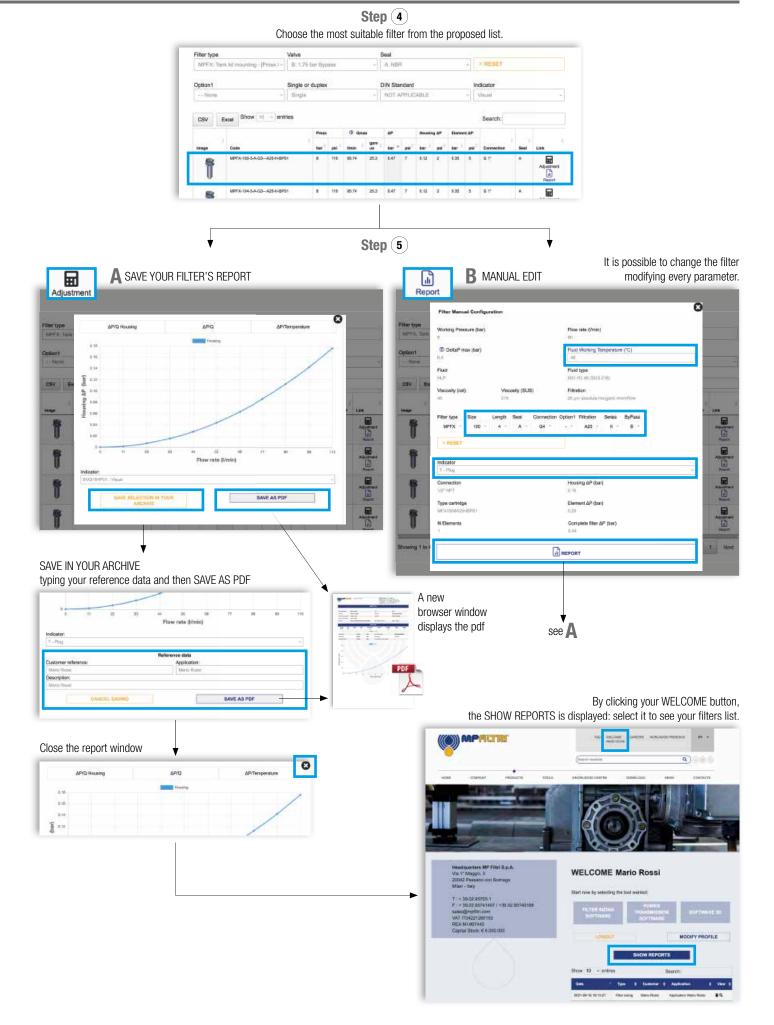
Maximum working pressure up to 100 Mpa (1000 bar) - Flow rate up to 10 l/min





TYPICAL FILTER SIZING Selection Software





FZX general information

Description

Technical data

Stainless steel high pressure filters

In-line

Maximum working pressure up to 100 Mpa (1000 bar) Flow rate up to 10 l/min

FZX is a range of stainless steel high pressure filter for protection of sensitive components in high pressure hydraulic systems placed in difficult environmental conditions.

They are directly connected to the lines of the system through the hydraulic fittings.

Available features:

- 1/2" female threaded connections, for a maximum flow rate of 10 l/min
- Fine filtration rating, to get a good cleanliness level into the system
- High collapse filter element "H", for use with filters not provided with bypass valve
- High collapse filter element "U", for use with aggressive fluids
- Visual, electrical and electronic differential clogging indicators

Common applications:

- Off-shore equipment
- Water filtration systems
- Systems with strong or corrosive environmental conditions
- Systems with corrosive fluids

Filter housing materials

- Head: AISI 316L
- Housing: AISI 316L
- Bypass valve: AISI 316L

Seals

- Standard NBR series A (-25 °C to +110 °C)
- Optional FPM series V (-20 °C to +120 °C)
- Optional MFQ series F (-50 °C to +120 °C)

Bypass valve Opening pressure 6 bar ±10%

Temperature From -50 °C to +120 °C

Note FZX filters are provided for vertical mounting

∆p element type

Fluid flow through the filter element from OUT to IN Microfibre filter elements - series H: 210 bar.

Element series "H":

- End cap: Tinned Steel
- Core tube: Tinned Steel
- External support: Wire mesh Epox painted
- Internal support: Wire mesh Stainless Steel
- Media/Support/Pre-filter: Microfibre/Syntetic

Stainless Steel Microfibre filter elements

- series U: 210 bar. Element series "U":
 - Element series "U":
 - End cap: Stainless Steel
 - Core tube: Stainless Steel
 - External support: Stainless Steel
 - Internal support: Stainless Steel
 - Media/Support/Pre-filter: Microfibre/Syntetic



Weights [kg] and volumes [dm³]

Filter series	Weights [kg]				Weights [kg] Volumes [dm ³]							
	Length						Length					
FZX 011		-	-	6.5	-			-	-	0.15	-	

GENERAL INFORMATION FZX

FILTER ASSEMBLY SIZING

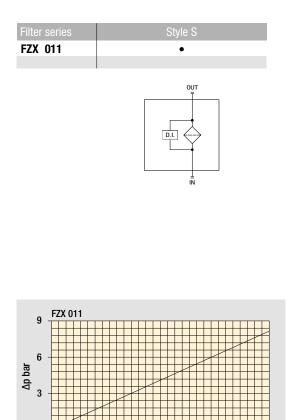
Flow rates [l/min]

		Filter element design - H-U Series						
Filter series	Length	A03 A06	A10 A1	l6 A25				
FZX 011	3	1.57 1.63	1.73 1.7	74 1.77				

Maximum flow rate for a complete stainless steel high pressure filter with a pressure drop $\Delta p = 1.5$ bar. The reference fluid has a kinematic viscosity of 30 mm²/s (cSt) and a density of 0.86 kg/dm³.

For different pressure drop or fluid viscosity we recommend to use our selection software available on www.mpfiltri.com.

You can also calculate the right size using the formulas present on the FILTER SIZING paragraph at the beginning of the full catalogue or at the beginning of the filter family brochure. Please, contact our Sales Department for further additional information.



6

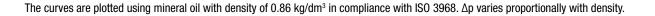
Flow rate I/min

0

2

Hydraulic symbols

Pressure drop Filter housings ∆p pressure drop



10

8





Designation & Ordering code

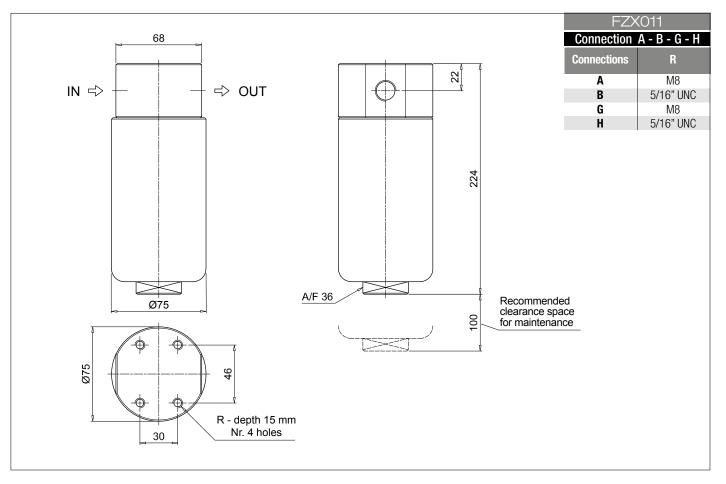
		COMPLETE	FILTER													
Serie	s and size	Configuration example	FZX0	11	3	S		V		B	1		03	U	P01	
FZXO			_		Ť			Γ					Ť.			_
Leng	th															
3																
Valve	2															
S	Without bypass															
-																
Seals																
Α	NBR															
<u>v</u>	FPM															
F	MFQ															
Conn	ections															
Com	700 bar									1						
A	G 1/4"															
В	1/4" NPT															
G	G 1/2"															
H	1/2" NPT"															
	Autoclave 1000 bar															
М	9/16" - 18 UNF															
L	3/4" - 14 NPS															
Conn	action for differential indicators															
1	ection for differential indicators Without															
	tion rating (filter media)															
A03	Inorganic microfiber 3 µm															
	Inorganic microfiber 6 µm															
A10 A16	Inorganic microfiber 10 µm Inorganic microfiber 16 µm		Elem	ent ∆p	1							Execu				
A10	Inorganic microfiber 25 µm		H	210 ba											andard	
AZJ	norganic micronicer 25 µm		U	210 ba	r, staiı	nless	steel	filter	r ele	men	t F	УХХ	Custo	mize	b	

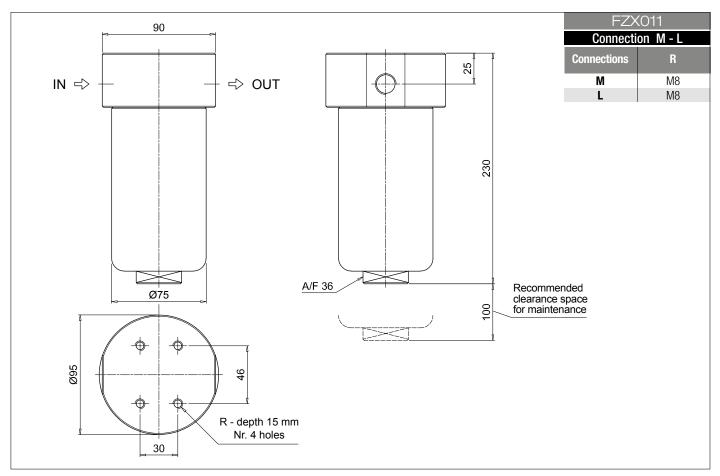
	FILTER ELEMENT	
Element series and size	Configuration example: HP011 3 A	03 V U P01
HP011		
Element length		
Element length 3		
<u>.</u>		
Filtration rating (filter media)		
A03 Inorganic microfiber 3 µm		
A06 Inorganic microfiber 6 µm		
A10 Inorganic microfiber 10 µm		
A16 Inorganic microfiber 16 µm		
A25 Inorganic microfiber 25 µm		
	Seals Element ∆p	Execution
	A NBR H 210 bar	P01 MP Filtri standard
	V FPM U 210 bar, stainless steel filter element	Pxx Customized
	F MFQ	



FZX011 FZX

Dimensions



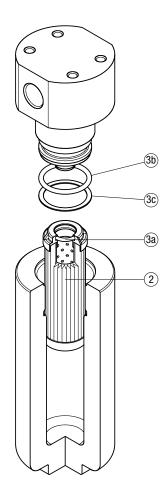






Order number for spare parts

FZX 011



Item:	Q.ty: 1 pc.	Q.ty: 1 pc. 3 (3a ÷ 3c)				
Filter series	Filter element	Seal Kit co NBR	de number FPM			
FZX 011 See order table		02050643	02050644			

